

Special Attention

| 1> | There were 42000pcs steel channel and 500cartons screw in the warehouse, all the products were loaded into |
|----|--|
| | container. |

| 2> | For the ZINC PLAT | ED SCREW, t | he factory ref | used to open th | e case | and check | because | the goods a | re sent |
|----|---------------------|-----------------|----------------|-----------------|---------|------------|------------|---------------|----------|
| | from other supplier | and the wood | len cartons h | ave been seale | d, they | could not | return the | packaging. | So we |
| | could only check th | ne carton quan | tity, they are | packed into 500 |) wood | en cartons | and put o | n the 2 palle | ets, the |
| | mark shows each c | arton include 5 | 0 inner boxes | s. Please note. | | | | | |
| | | | | | | | | | |

| | Defective products | pick out | □ replace | rework | |
|--|--------------------|----------|-----------|--------|--|
|--|--------------------|----------|-----------|--------|--|

DETAILS

<u>Quantity</u>

| The total inspection quantity is according to the inspection level II, Sample DEFECTS | | | | | | | | Comment | |
|---|---------------------|--------------|--------------------|----------|-----|-----|-----|---------|------------|
| Qty. Cri M | | | | | | | Maj | Min | |
| Item Number | Ordered Quantity | Total carton | Packed Quantity | Finished | AQL | 0.0 | 2.5 | 4.0 | |
| | Quantity | Carton | Quantity | qty | Ac | 0 | 14 | 21 | |
| L CHANNEL | 21000 | 1 | 21000 | 21000 | 245 | 0 | 0 | 0 | Within AQL |
| C CHANEEL | 21000 | 1 | 21000 | 21000 | 315 | 0 | 0 | 0 | |
| SCREW | 2T | 500 | 500ctns | 500ctns | 1 | 1 | 1 | 1 | |

Product description





| Item | Size | Carton No. | Seal No. | Loading Quantity | | |
|-----------|------------------------|-------------|------------|---------------------|--|--|
| L CHANNEL | 38.09x11.02x0.49mm | | | 21000pcs | | |
| | 3.05 meters length | | FEW6818432 | 21000003 | | |
| C CHANEEL | 25.67x24.72x0.47mm | MSCU3232325 | | 21000pee | | |
| | 3 meters length | | | 21000pcs | | |
| SCREW | Carton: 43x26.5x21.5cm | | | 500ctns (2 pallets) | | |












Product size



Length

















Product size







验货在线

Length











Carton size



Width









Container loading PIC



Container No.: MSCU3232325

Empty container



Items ready for loading



Items ready for loading







Half container closed

Container closed and sealed







SEAL No.: FEW6818432

Container and truck left

Note: this report reflects our findings at time and place of inspection.

This report does not relieve suppliers from their contractual liabilities or prejudice buyers' right for compensation for any apparent and/or hidden defects not detected during our random inspection or occurring thereafter.

